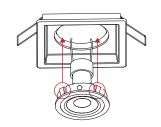
TRIM PAR30

90+LIGHTING

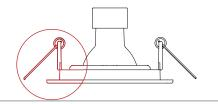


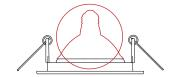






*Spring clips included.





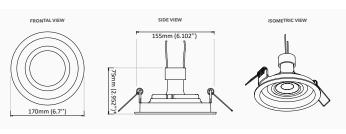


| SKU | SHAPE | FACE | COLOR |
|------------|-----------------------|----------|--------------|
| SE-350.145 | ROUND | FLAT | |
| SE-350.144 | ROUND | FLAT | \bigcirc |
| SE-350.147 | ROUND | RECESSED | |
| SE-350.146 | ROUND | RECESSED | |
| SE-350.140 | SQUARE | FLAT | |
| SE-350.139 | SQUARE | FLAT | |
| SE-350.142 | SQUARE | RECESSED | |
| SE-350.141 | SQUARE | RECESSED | |
| SE-350.143 | SQUARE | RECESSED | lacktriangle |
| SE-350.150 | CONNECTION SYSTEM KIT | | |
| SE-350.129 | E26/E26 ADAPTER | | |

CONNECTION SYSTEM KIT SOLD SEPARATELY. SOCKET NOT INCLUDED. LAMP AND ADAPTER SOLD SEPARATELY.

TECHNICAL DRAWING

RECESSED FRONTAL VIEW SIDE VIEW SOUARE



*Measurement based on 90+ Lighting lamps, niche depth may vary according to lamp model and brand.

USE ONLY WITH LED LAMPS

FLAT FRONTAL VIEW SIDE VIEW

SOUARE

