
# 90+LIGHTING DOWNLIGHT 10W





High quality of light and color rendering (90+ CRI, 50+ R9), with low flicker, flicker <30%, Smooth dimming. Dimming lower than 10%.

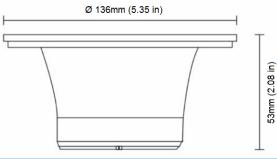


### **ELECTRICAL SPECIFICATIONS**

MODEL NO.	LUMEN	POWER	ССТ	BEAM	CRI	PF	СВСР
SE-350.055	720LM	10W	2700K	100°	>90	>0.9	-
SE-350.056	720LM	10W	3000K	100°	>90	>0.9	-
SE-350.057	720LM	10W	4000K	100°	>90	>0.9	-
SE-350.058	720LM	10W	5000K	100°	>90	>0.9	-

#### **MECHANICAL SPECIFICATIONS**

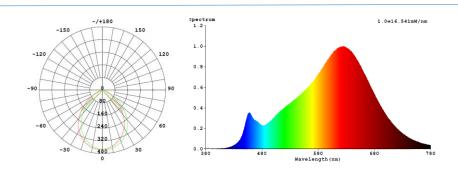
MODEL NO.	MEASURES	WEIGHT	OPERATIONAL	INNER	MASTER
			TEMPERATURE	BOX QTY	CARTON QTY
SE-350.055	5.35in X 2.08in	4.9oz	-20°C - 40°C	6pcs	24pcs
SE-350.056	5.35in X 2.08in	4.9oz	-20°C - 40°C	6pcs	24pcs
SE-350.057	5.35in X 2.08in	4.9oz	-20°C - 40°C	6pcs	24pcs
SE-350.058	5.35in X 2.08in	4.9oz	-20°C - 40°C	6pcs	24pcs



SE-350.055\_SE-350.056\_SE-350.057\_SE-350.058- Rev. MARCH 2019 | A SAVEENERGY Company| www.90pluslighting.com 1094 Cudahy Place, Suite 212, San Diego, California 92110 USA



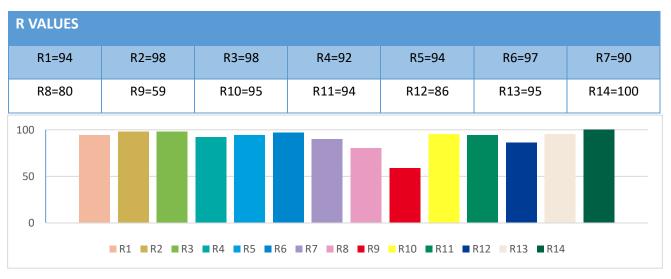
# **DOWNLIGHT 10**W



### RA – CHART: >90

RA refers to the average value of R1 to R8.

R9 is the score that represents how accurately a light source will reproduce strong red colors. "Accurate" is defined as similarity to daylight or incandescent bulbs, depending on the color temperature.



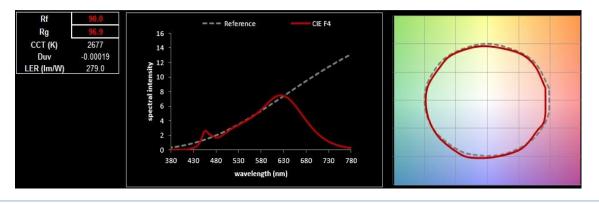
#### **TM30 GRAPHIC**

TM-30 deals with the color rendition of object.

Rf- a fidelity index that is similar to the commonly used CRI

Rg- a gamut index that provides information about saturation

Color vector graphic- a graphical representation of hue and saturation relative to a reference source.



SE-350.055\_SE-350.056\_SE-350.057\_SE-350.058- Rev. MARCH 2019 | A SAVEENERGY Company| www.90pluslighting.com 1094 Cudahy Place, Suite 212, San Diego, California 92110 USA