90+LIGHTING MR16 GU10 6W

















High quality of light and color rendering (90+ CRI, 50+ R9), with low flicker, flicker <30%, Smooth dimming. Dimming lower than 10%.





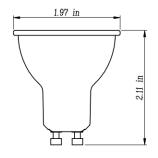


ELECTRICAL SPECIFICATIONS

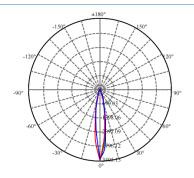
MODEL NO.	LUMEN	POWER	ССТ	BEAM	CRI	PF	СВСР
SE-350.185	500LM	6W	2700K	15°	>90	>0.9	3000cd
SE-350.186	500LM	6W	3000K	15°	>90	>0.9	3000cd

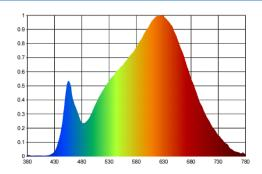
MECHANICAL SPECIFICATIONS

MODEL NO.	MEASURES	WEIGHT	OPERATIONAL TEMPERATURE	INNER BOX QTY	MASTER CARTON QTY
SE-350.185	1.97in X 2.11in	0.92oz	-20°C - 40°C	12pcs	48pcs
SE-350.186	1.97in X 2.11in	0.92oz	-20°C - 40°C	12pcs	48pcs



90+ LIGHTING **MR16 GU10** 6W





RA - CHART: >90

RA refers to the average value of R1 to R8.

R9 is the score that represents how accurately a light source will reproduce strong red colors. "Accurate" is defined as similarity to daylight or incandescent bulbs, depending on the color temperature.



TM30 GRAPHIC

TM-30 deals with the color rendition of object.

Rf- a fidelity index that is similar to the commonly used CRI

Rg- a gamut index that provides information about saturation

Color vector graphic- a graphical representation of hue and saturation relative to a reference source.

