# **90+**LIGHTING **DOWNLIGHT** 15W





Dimmable

High quality of light and color rendering (90+ CRI, 50+ R9), with low flicker, flicker <30%, Smooth dimming. Dimming lower than 10%.







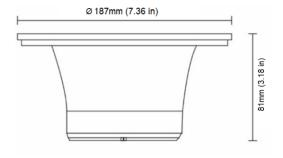


### **ELECTRICAL SPECIFICATIONS**

MODEL NO.	LUMEN	POWER	ССТ	BEAM	CRI	PF	СВСР
SE-350.063	1100LM	15W	2700K	100°	>90	>0.9	515cd
SE-350.064	1100LM	15W	3000K	100°	>90	>0.9	540cd
SE-350.065	1100LM	15W	4000K	100°	>90	>0.9	540cd
SE-350.066	1100LM	15W	5000K	100°	>90	>0.9	550cd

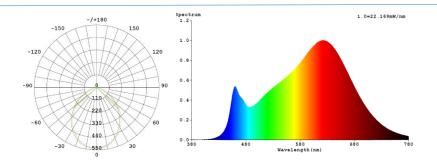
### **MECHANICAL SPECIFICATIONS**

MODEL NO.	MEASURES	WEIGHT	OPERATIONAL	INNER	MASTER
			TEMPERATURE	BOX QTY	CARTON QTY
SE-350.063	7.36in X 3.18in	8.82oz	-20°C - 40°C	6pcs	24pcs
SE-350.064	7.36in X 3.18in	8.82oz	-20°C - 40°C	6pcs	24pcs
SE-350.065	7.36in X 3.18in	8.82oz	-20°C - 40°C	6pcs	24pcs
SE-350.066	7.36in X 3.18in	8.82oz	-20°C - 40°C	6pcs	24pcs



## 90+LIGHTING

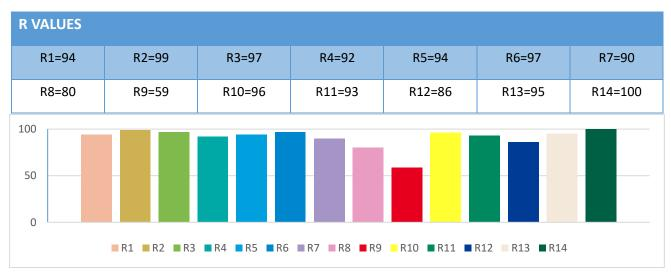
### **DOWNLIGHT 15W**



#### **RA - CHART: >90**

RA refers to the average value of R1 to R8.

R9 is the score that represents how accurately a light source will reproduce strong red colors. "Accurate" is defined as similarity to daylight or incandescent bulbs, depending on the color temperature.



### **TM30 GRAPHIC**

TM-30 deals with the color rendition of object.

Rf- a fidelity index that is similar to the commonly used CRI

Rg- a gamut index that provides information about saturation

Color vector graphic- a graphical representation of hue and saturation relative to a reference source.

